

Is what we are doing helping our students?

Dr Genevieve Hundermark Siyaphumelela Conference June 2016



"We" = Faculty of Humanities Teaching & Learning Unit at Wits

"*helping students succeed*" = throughput (specifically first years)





Interventions ??



The survey











22 students = sample

first veal



What did we discover?



Comparison of markers to results


Of the 22 students:

- 20: 2 at-risk courses (of possible 4) (Quarter 1) – less than 50%
- 2:3 at-risk courses
- 14:6 or more at-risk markers (22 possible markers)
- 9 : all from a professional degree



Can Stock Photo - csp11717018







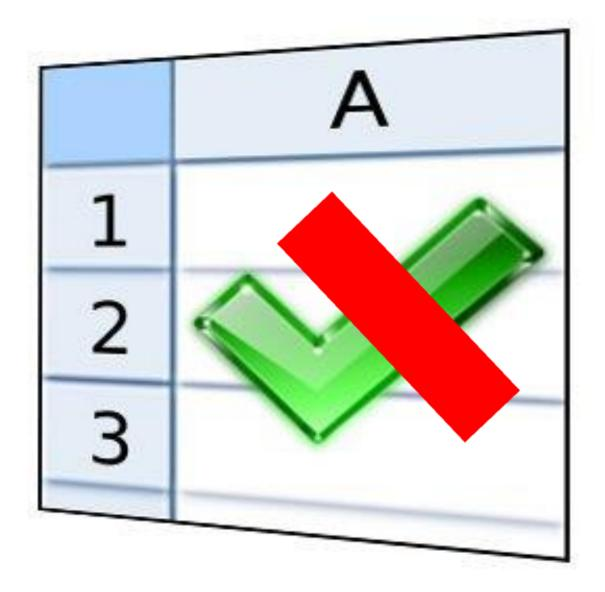






Common at-risk markers RESK







Interventions

- Quarter 1
 - 30 students FYE camp





Interventions

- Quarter 2
 - Information session
 - Invitations to face-to-face consultations (optional)
 - Reflective survey
 - Invitation to mentoring program offered through CCDU
 - 7 of 22 students participated
 - 6 were from professional degree (of 9 students)



Interventions



- Semester 2
 - Email invitations for face-to-face consultations
 - Learning skills workshops:
 - Academic reading skills
 - Academic writing skills (with Writing Centre)
 - Note-taking skills
 - Study skills
 - Test/Exam-preparation skills
 - Journal
 - Mentoring program



	Block 1
No of students with 0 at-risk courses	-
No of students with 1 at-risk course	-
No of students with 2 at-risk courses	20
No of students with 3 at-risk courses	2
No of students with 4 or more at-risk courses	-
Discontinued	
Ν	22



	Block 1	Sem 1
No of students with 0 at-risk courses	-	2
No of students with 1 at-risk course	-	6
No of students with 2 at-risk courses	20	8
No of students with 3 at-risk courses	2	3
No of students with 4 or more at-risk courses	-	3
Discontinued		
Ν	22	22



	Block 1	Sem 1	Sem 2
No of students with 0 at-risk courses	_	2	3
No of students with 1 at-risk course	-	6	5
No of students with 2 at-risk courses	20	8	3
No of students with 3 at-risk courses	2	3	4
No of students with 4 or more at-risk courses	-	3	6
Discontinued			1
Ν	22	22	22



- Of 22 students:
 - -9 passed (PCD)
 - 8 return (RET)
 - -2 return with conditions (RER)
 - -2 readmitted with conditions
 - -1 may not return
- Only 5 students attended interventions (1 PCD, 3 RET, 1 RER)



How predictive is the survey?

- 10 students failed more than 3 courses
 - -8 "marked" at-risk
- Anomaly:
 - -3 students "marked" at-risk failed 0 courses – the "X-factor"








3+ courses failed

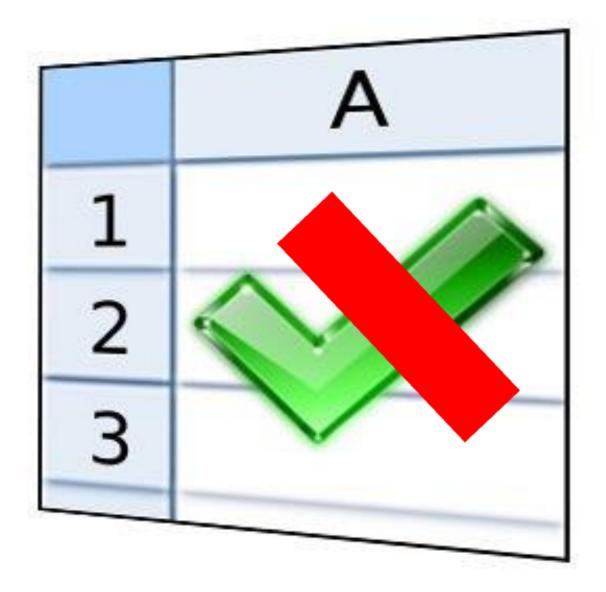
SK

6



3+ courses failed Risk





6

3+ courses failed RECENT



9



Which interventions helped?



- Sample too small
- University data preliminary analysis of interventions university wide
- May be possible to predict risk or lack thereof
- Students move in and out of risk
- Important to be responsive
- Mentoring 5 of 7 students in sample passed or returned



Recommendations

- Language intervention
- Mentoring
- Time management
- ICT skills
- Reading
- At-risk courses/combinations
- The "X-factor"
- Close the loop

Thank you!



Dr Genevieve Hundermark Faculty of Humanities Teaching and Learning Unit genevieve.hundermark@wits.ac.za